USE

Determining Effects of a Neutrino Beam on Muon Flux

By: Henry Seiden¹, Max Miller², Tom Blackmore³, Anthony Valsamis¹, Allen Sears²

¹Glenbrook North HS, Northbrook, IL; ²Ida Crown Jewish Academy, Skokie, IL; ³Downers Grove South HS, Downers Grove, IL

General MUSE Experiment

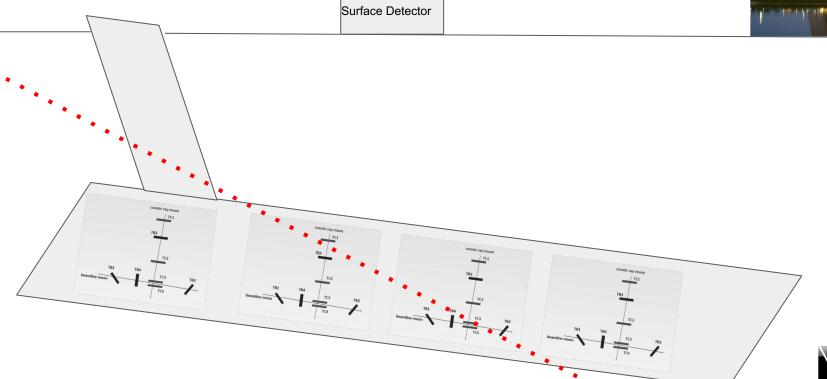
- Chicago High School collaboration
- 100 meter deep tunnel
- Objective: Muon Flux
- Surface, tunnel and beam detectors
- Position change along tunnel





Tunnel Setup

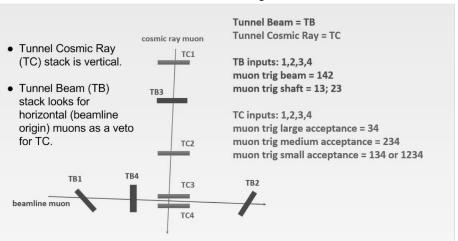






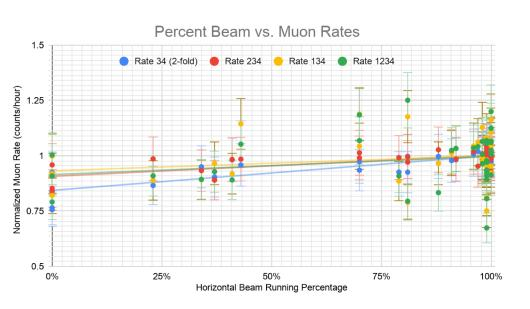
Experiment Design

Detector Layout

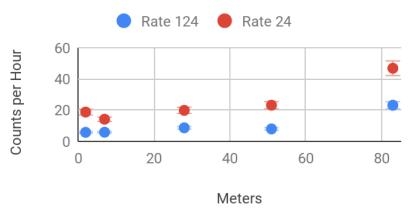


- The TB detector was horizontally configured to detect the muons produced by the effects of the beam
- 124, 24 configurations
 have larger flux

Detecting Beamline



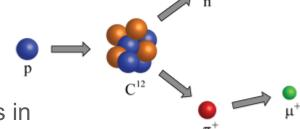




The beamline is shown in normalized data, and is extenuated at 80 meters which indicates beamline intersection (when the beamline is on for 100% of the day).

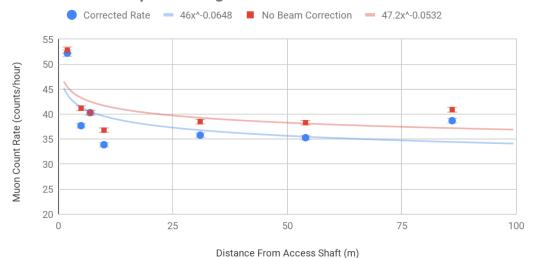


How Beam Relates to Muon Flux



The beam passes through rock, collisions create muons in tunnel.

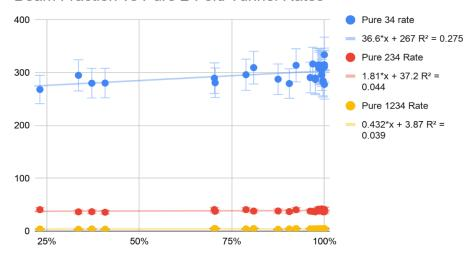
Medium Acceptance Angle Rate Versus Distance From Shaft



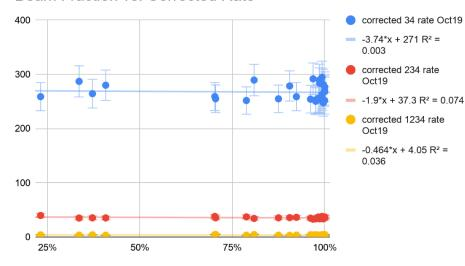


Normalizing For Beamline





Beam Fraction vs. Corrected Rate















Thank You





