# The Formation of Stars and Planets


Rachel Yohay Florida State University QuarkNet 2020 July 23, 2020



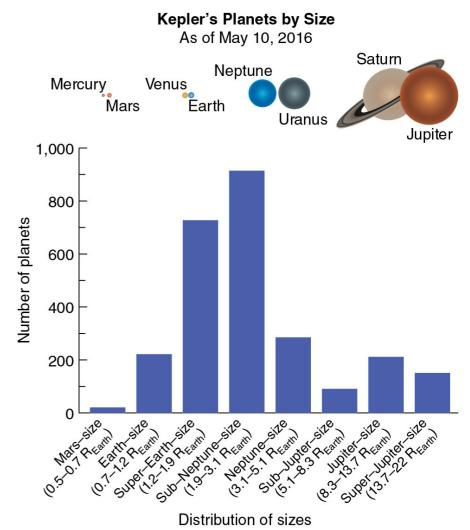
# The formation of stars and planets



- Stars and planets form from clouds of gas and dust
- <u>Star</u>: dense cloud of gas that produces energy in its core by <u>fusing</u> light atoms into heavier ones
- Stars shine due to the heat produced during fusion
- Planets are very common in the Milky Way galaxy



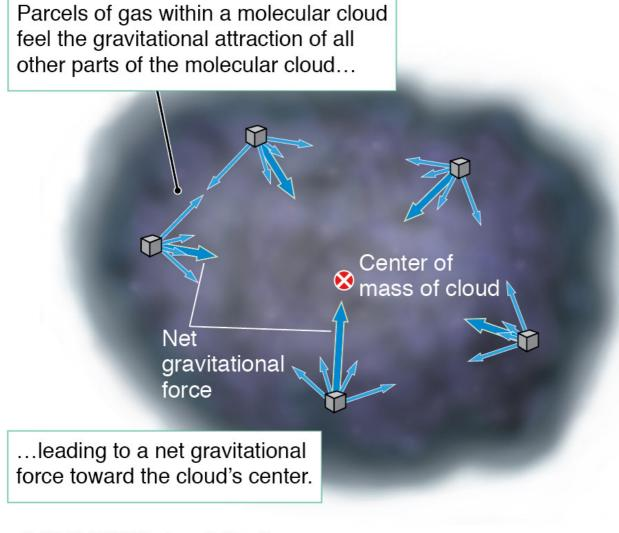
Hubble image of the Eagle Nebula



© 2018 W.W.Norton & Co., Inc.







© 2018 W.W.Norton & Co., Inc.

- <u>Molecular cloud</u>: large cloud of gas (mostly H<sub>2</sub>) and dust
- Molecular clouds are the <u>densest</u> and coolest of interstellar clouds
- Molecular clouds have <u>self-gravity</u>: the net force on each gas or dust particle points towards the center of the cloud

### Forces in a molecular cloud

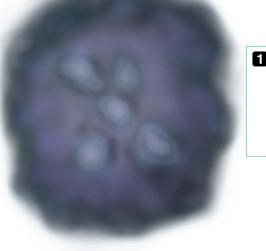


- Self-gravity pulls gas and dust inward ⇒ cloud collapse
- Hot gas <u>pressure</u> pushes gas and dust outward  $\Rightarrow$  cloud expansion
- Hotter gas exerts more pressure than colder gas —individual gas molecules move faster in hotter gases, exerting more force on the colder dust they interact with


#### Molecular cloud collapse and fragmentation



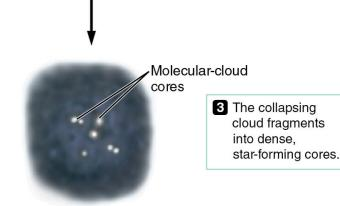
- Eventually, self-gravity > hot gas pressure, and the molecular cloud collapses
- Density fluctuations  $\Rightarrow$ 
  - Some regions of the cloud collapse faster than others
  - Self-gravity amplified in denser regions
  - Cloud fragments into <u>molecular-</u> <u>cloud cores</u>: the seeds of new stars



 Molecular clouds are never uniform. Some regions inside the cloud are more dense than others.



2 Slightly denser regions collapse faster than their surroundings and become more pronounced.

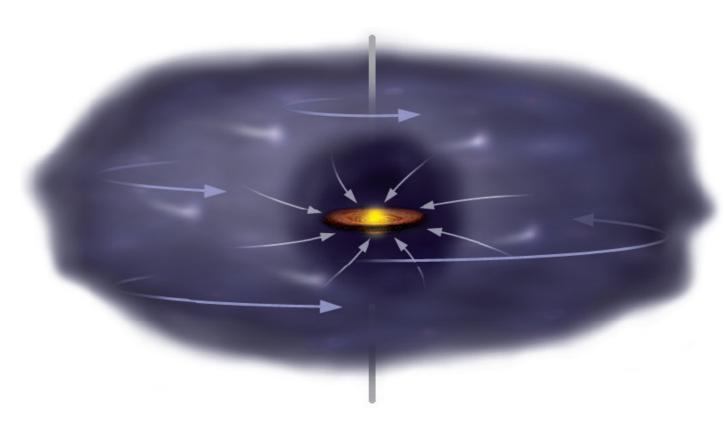


© 2018 W.W.Norton & Co., Inc.






- Gas and dust rapidly falling inward moves faster and faster, raising the temperature of the protostar
- Hot (thousands of degrees Kelvin) protostar radiates —"shines"
- Gravitational potential energy of distributed molecular cloud converted to thermal energy of protostar



#### Protostars emit in the IR





Dust absorbs visible light, but not IR
Heated dust gives off its own IR

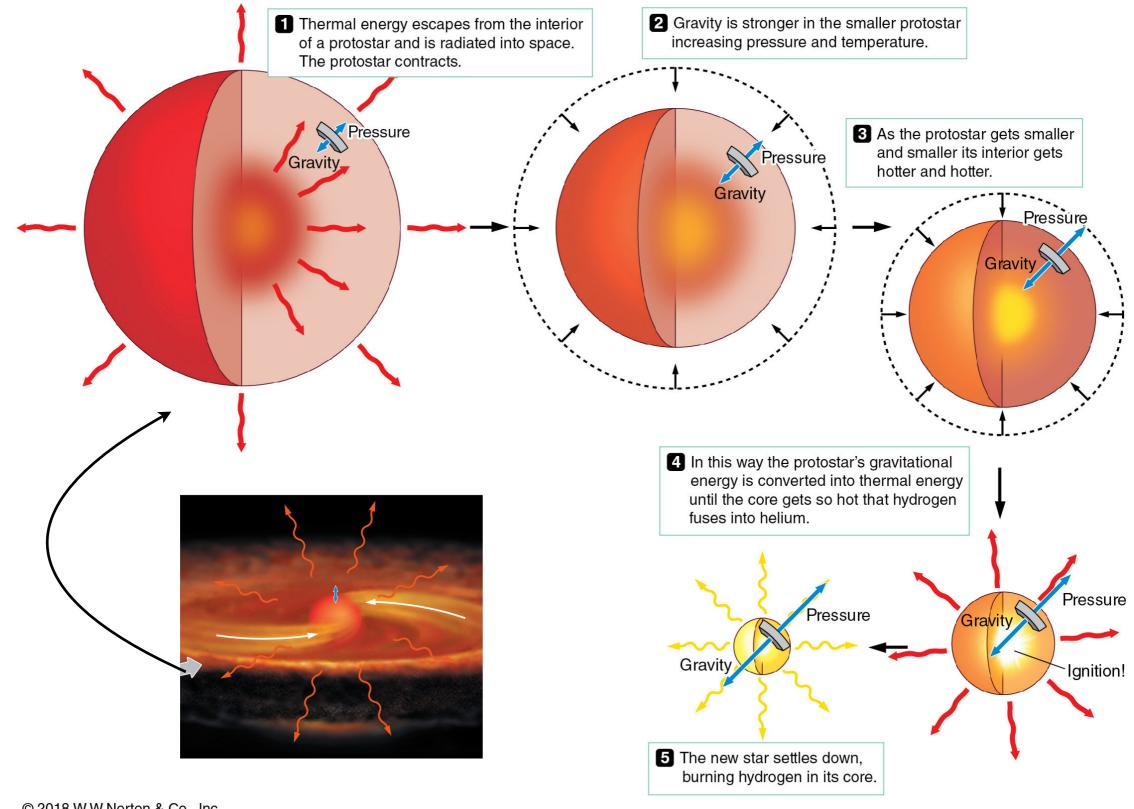
G X U V I R

© 2018 W.W.Norton & Co., Inc.



#### From protostar to star



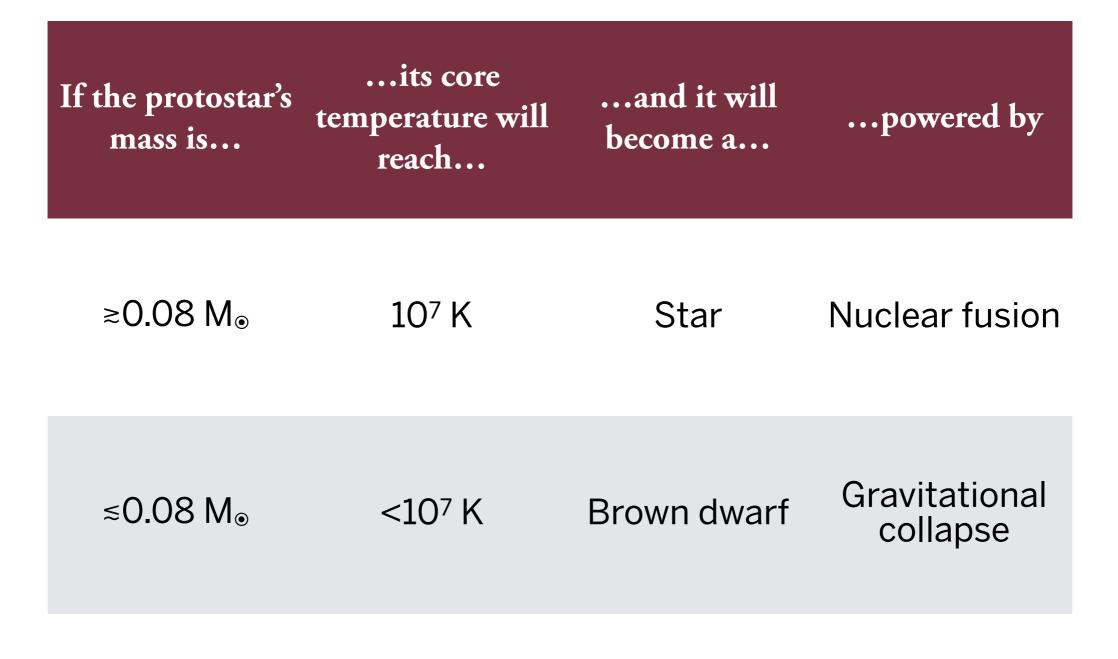


© 2018 W.W.Norton & Co., Inc.

R. Yohay





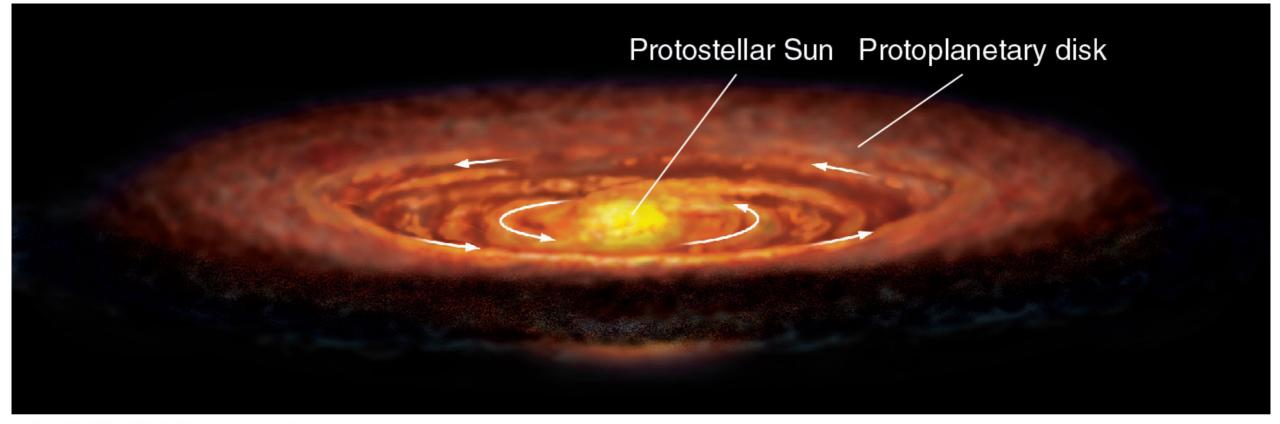


 $1 M_{\odot} = 1.9891 \times 10^{30} \text{ kg}$ 



# Planet formation



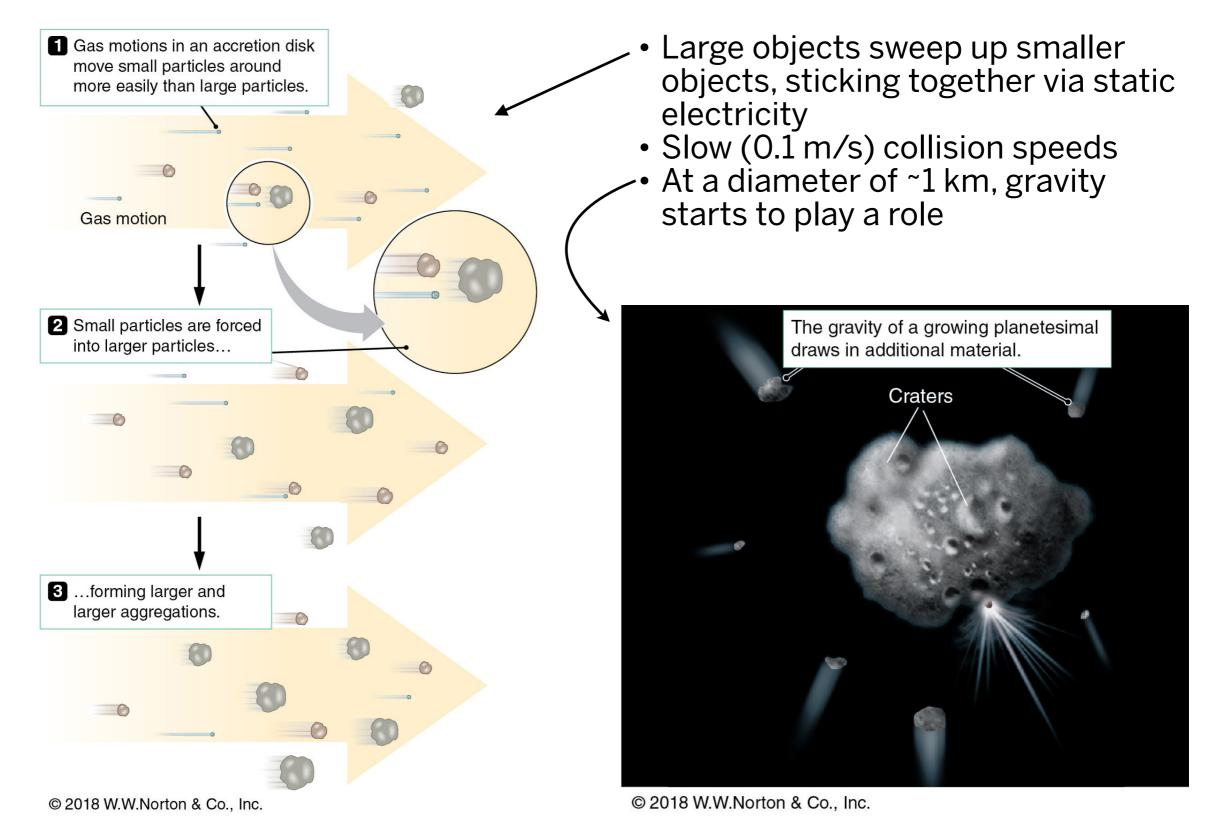


© 2018 W.W.Norton & Co., Inc.

- Protostar is surrounded by protoplanetary accretion disk of gas and dust
- Rotating molecular cloud core collapses into accretion disk due to conservation of angular momentum

# Creation of large objects








### Protoplanetary disks





Credit: ALMA (ESO/NAOJ/NRAO), S. Andrews et al.; NRAO/AUI/NSF, S. Dagnello

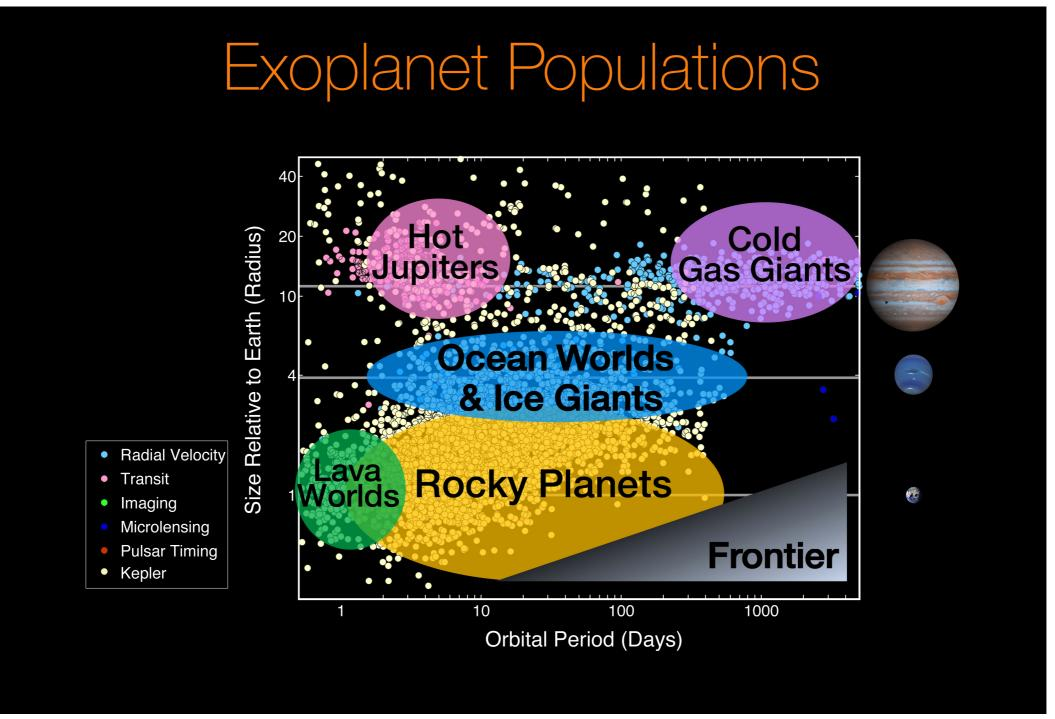
- Radio and IR from dust heated by starlight
- Arrays can resolve gaps in the dust where nascent planets are forming



Credit: (NRAO/AUI/NSF)

Exoplanets



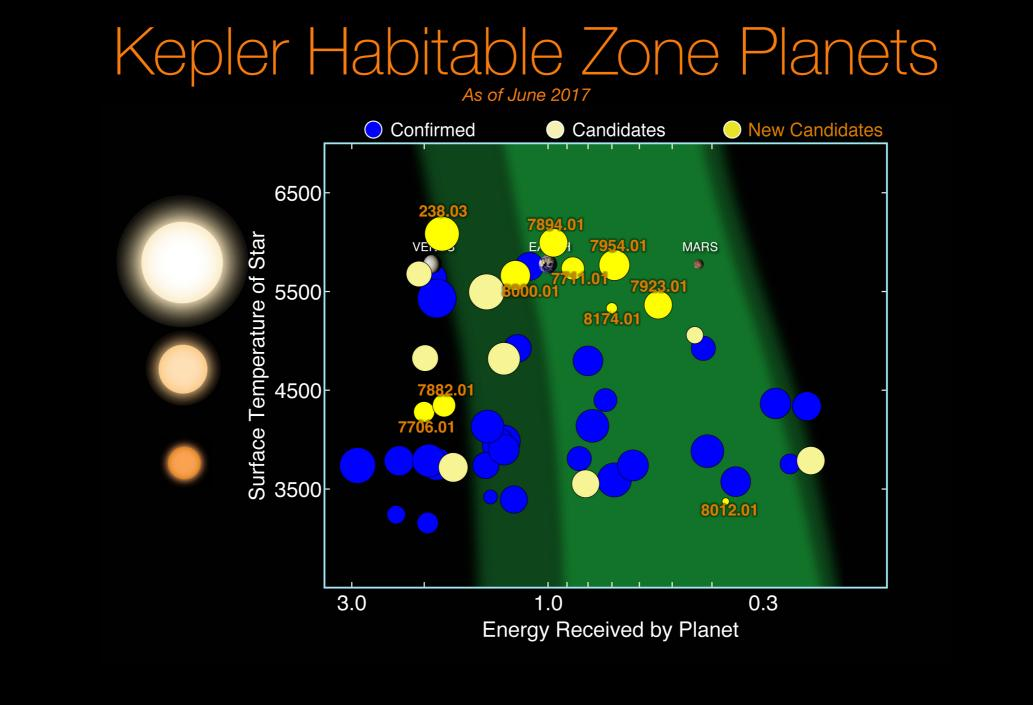


By NASA/Ames Research Center/Natalie Batalha/Wendy Stenzel - https://www.nasa.gov/sites/default/files/thumbnails/image/press-web25\_exoplanet\_populations.jpg, Public Domain, https://commons.wikimedia.org/w/index.php?curid=60125058



Exoplanets





By NASA/Ames Research Center/Wendy Stenzel - https://www.nasa.gov/sites/default/files/thumbnails/image/pressweb15\_kepler\_hz\_planets\_edit.jpg, Public Domain, https://commons.wikimedia.org/w/index.php?curid=60126366



# Detection by radial velocity method

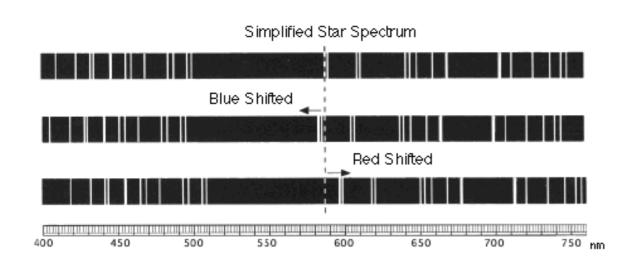


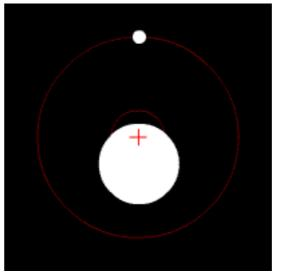
Waves that reach this

(higher frequency).

observer are squeezed to

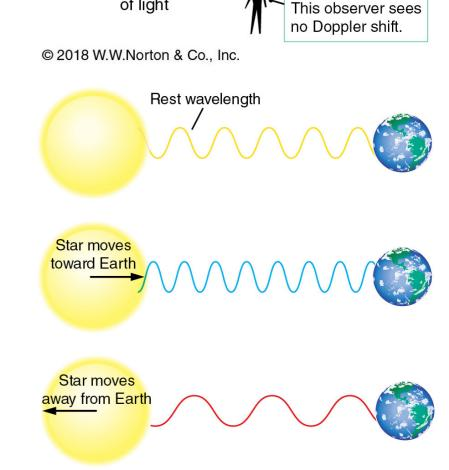
shorter, bluer wavelengths

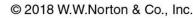




By User: Zhatt - Own work, Public Domain, https://commons.wikimedia.org/w/ index.php?curid=280060

- Planet and star orbit a common center of gravity
  - When  $M_{star} >> M_{planet}$ , center of gravity is very close to star and star is ~stationary with respect to planet
  - But, stars are bright—there can be enough EM radiation given off by the star to detect its tiny "wobble" due to the mass of a planet
- Need a well known source of photons at a specific • wavelength to detect Doppler shift, e.g. state transitions in hydrogen





Waves that reach this

(lower frequency).

observer are spread out to

longer, redder wavelengths


Moving source

of light



#### Limitations of the radial velocity method





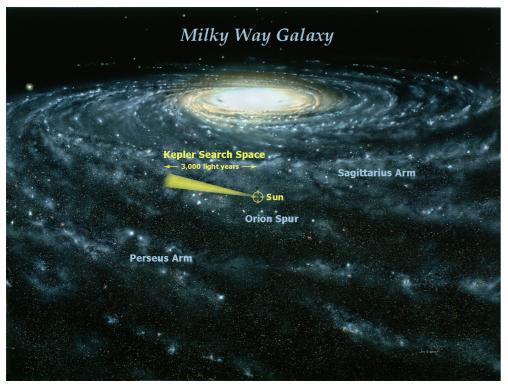
By Reyk - I created this work entirely by myself., Public Domain, https://commons.wikimedia.org/w/index.php?curid=10814252

- Only sensitive to the component of velocity along the direction between the observer and the star
- Bright (nearby) stars required
- Requires large gravitational pulls ⇒ not as sensitive to smaller planets

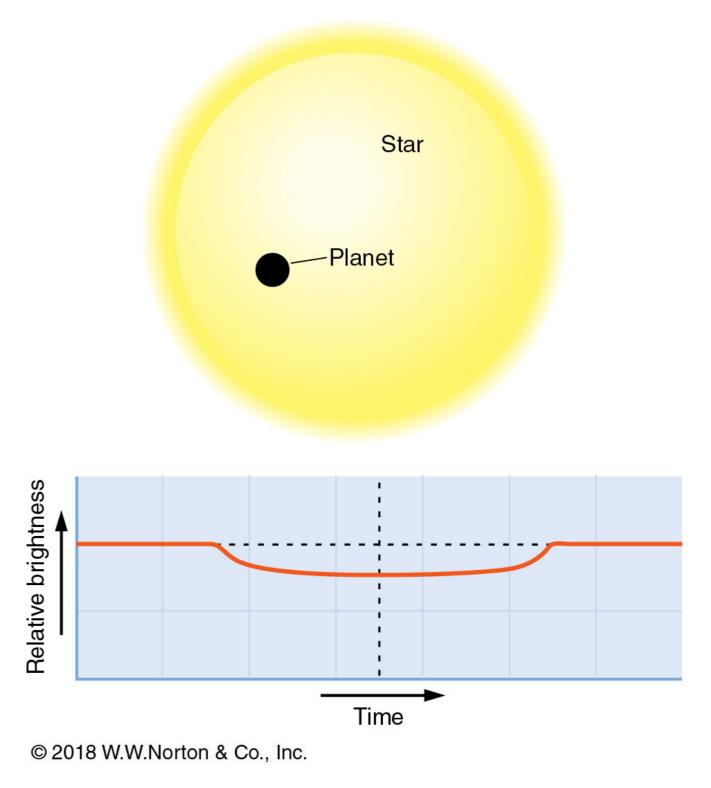
# Detection by transit method

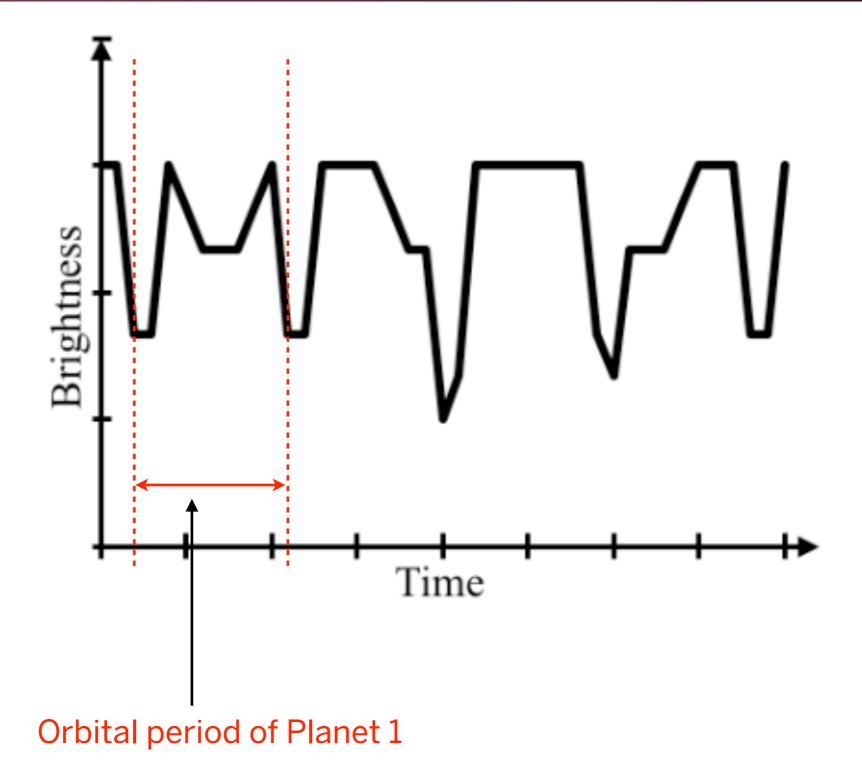


- Detected star luminosity decreases as planet passes in front of it
- Requires Earth to lie in the orbital plane of the exoplanet
- Sensitive to planet's size, not mass

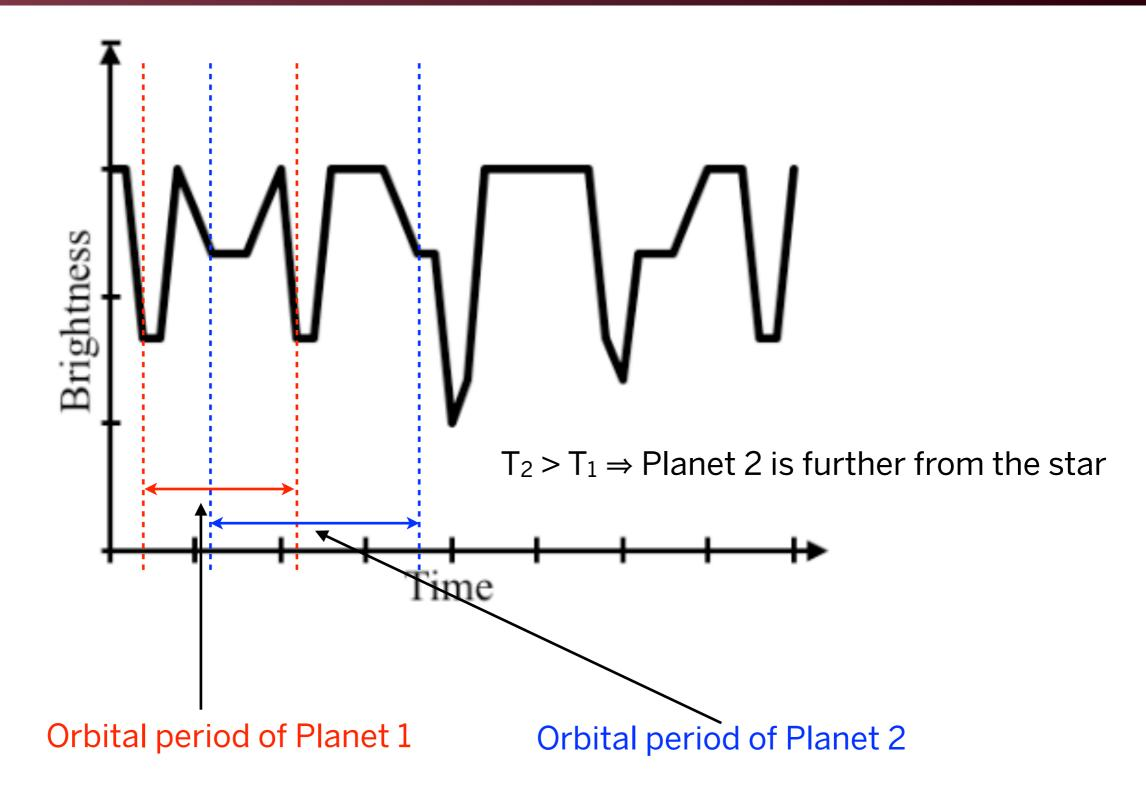


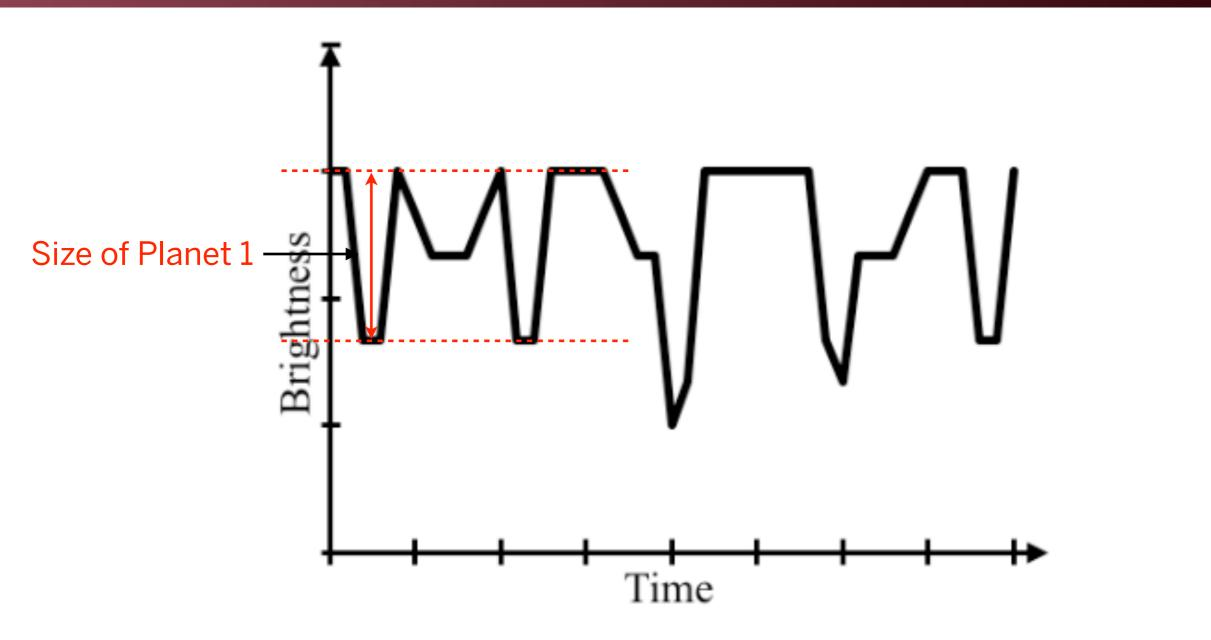
By Painting by Jon Lomberg, Kepler mission diagram added by NASA. - http://kepler.nasa.gov/images/LombergA1600-full.jpeg, Public Domain, https://commons.wikimedia.org/w/index.php?curid=3424521



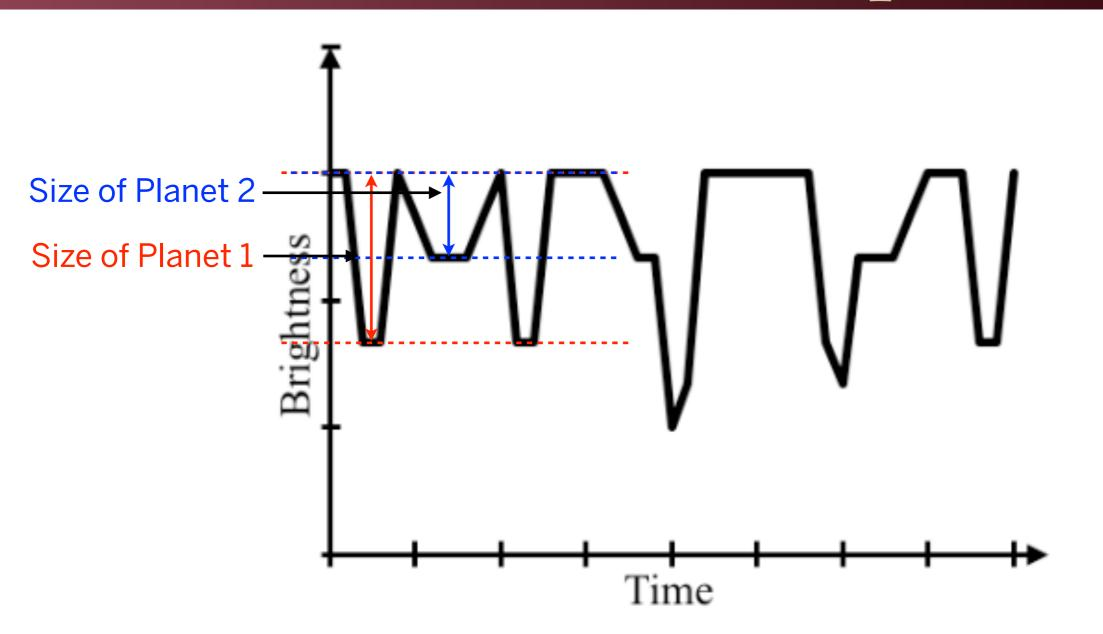




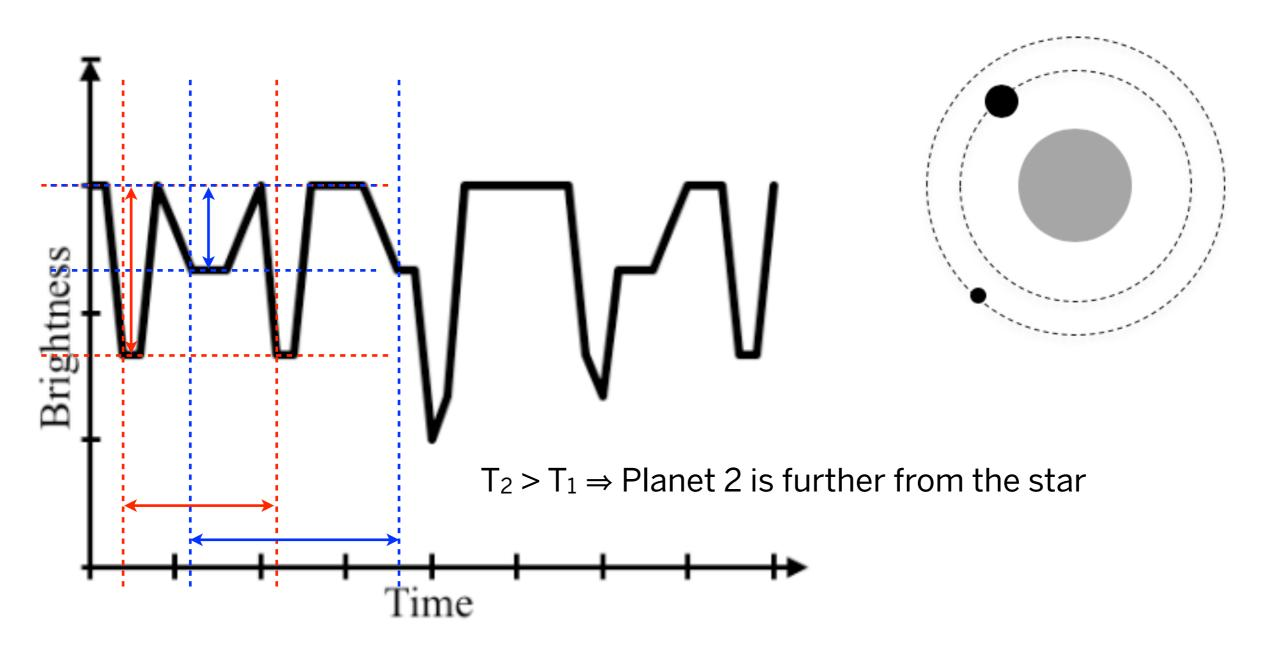








Brightness decrease due to Planet 1 is larger than for Planet 2  $\Rightarrow$  size of Planet 1 is larger than Planet 2



Brightness decrease due to Planet 1 is larger than for Planet 2  $\Rightarrow$  size of Planet 1 is larger than Planet 2

# Other detection methods



- Gravitational microlensing
  - Planet's gravity bends spacetime, causing starlight to bend and focus
  - Star's brightness increases as planet passes in front of it
  - Requires observer to be in the plane of the exoplanet's orbit
  - Gives mass estimate
- Astrometry
  - Precise measurement of star's position to detect gravitational wobble from presence of exoplanet
  - Only method that works out of exoplanet orbital plane
- Direct imaging

# Exoplanet detection summary

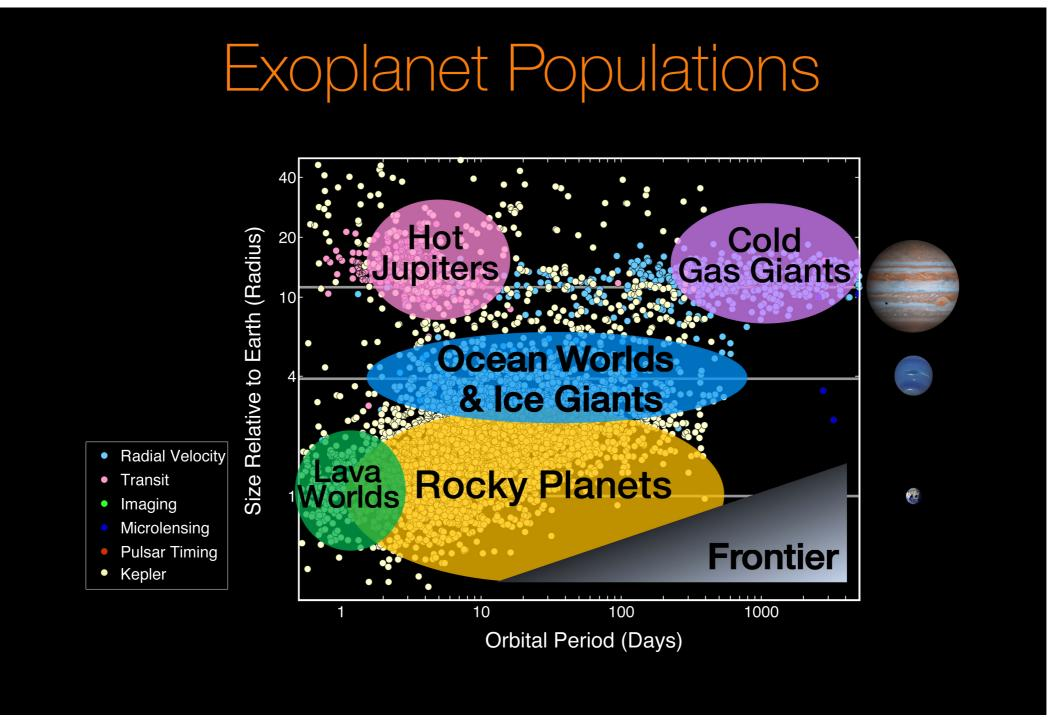


	Mass	Diameter	Orbital plane orientation	Sensitivity	
Radial velocity	Yes	No	In plane	Large, Jupiter- sized	
Transit	No	Yes	In plane	Earth-size	
Microlensing	Yes	No	In plane	Earth-size	
Astrometry	No	Maybe with blackbody spectrum	Any	Large planets	
Direct imaging	No	No	Any	Not so great	



Exoplanets





By NASA/Ames Research Center/Natalie Batalha/Wendy Stenzel - https://www.nasa.gov/sites/default/files/thumbnails/image/press-web25\_exoplanet\_populations.jpg, Public Domain, https://commons.wikimedia.org/w/index.php?curid=60125058






- Hot Jupiters—easiest to discover, but how did they come to be?
- A variety of orbit types, but most solar systems tend to have a single orbital plane—further evidence for the accretion disk theory
- Planet formation seems to be a byproduct of star formation




# Nobel Prize 2019

STATE OF

- The Royal Swedish Academy of Sciences has decided to award the Nobel Prize in Physics 2019 "for contributions to our understanding of the evolution of the universe and Earth's place in the cosmos" with one half to
  - James Peebles Princeton University, USA
  - "for theoretical discoveries in physical cosmology"
- and the other half jointly to
  - Michel Mayor University of Geneva, Switzerland
  - Didier Queloz University of Geneva, Switzerland and University of Cambridge, UK
  - <u>"for the discovery of an exoplanet</u> orbiting a solar-type star"



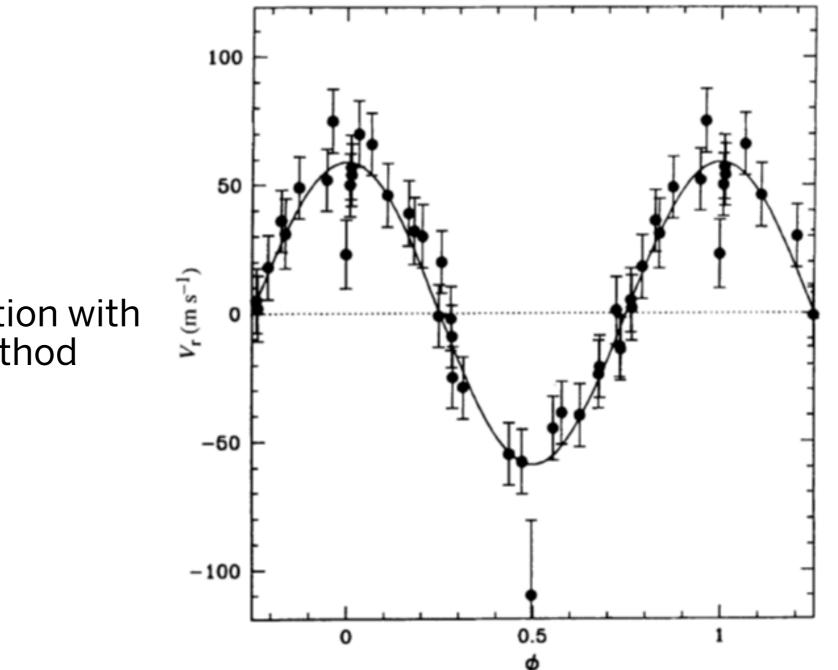




- In October 1995, Michel Mayor and Didier Queloz announced the first discovery of a planet outside our solar system, an exoplanet, orbiting a solar-type star in our home galaxy, the Milky Way. At the Haute-Provence Observatory in southern France, using custommade instruments, they were able to see planet 51 Pegasi b, a gaseous ball comparable with the solar system's biggest gas giant, Jupiter.
- This discovery started a revolution in astronomy and over 4,000 exoplanets have since been found in the Milky Way. Strange new worlds are still being discovered, with an incredible wealth of sizes, forms and orbits. They challenge our preconceived ideas about planetary systems and are forcing scientists to revise their theories of the physical processes behind the origins of planets. With numerous projects planned to start searching for exoplanets, we may eventually find an answer to the eternal question of whether other life is out there.

# Nobel Prize 2019

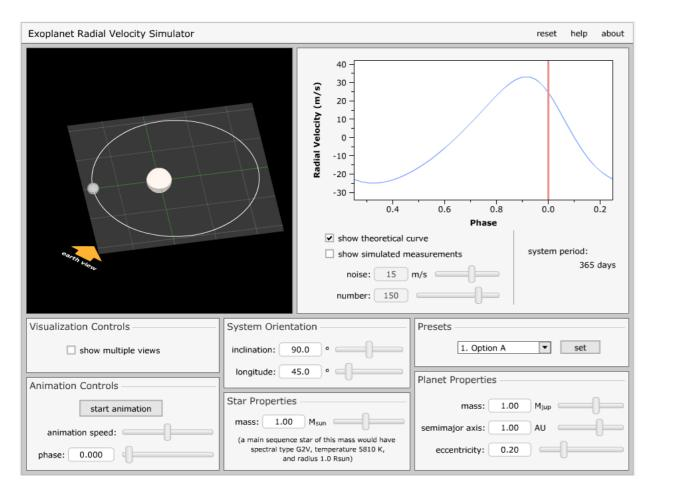




 First exoplanet detection with the radial velocity method

# Teaching tools





Exoplanet Transit Simulator reset help about							
	1.000 1.000 0.995 0.995 0.990 0.985 − eclipse takes 2.93 hours of 3.5		.93 hours of 3.56 d	6 day orbit			
	<ul> <li>show theoretical curve</li> <li>show simulated measurements</li> </ul>				eclipse dept	h:	
Presets		noise: 0.10				0.0159	
1. Option A 💌 set		number: 50					
Planet Properties		Star Properties		System Orientation and Phase			
mass: 0.657 Mjup	mass: 1.09 M <sub>sun</sub>		inclination: 86.929 °				
radius: 1.32 R <sub>jup</sub>		a main sequence star of this mass would have spectral type F8V, temperature 6100 K, and radius 1.1 Rsun					
				phase:			

Every simulation on this page is in the ClassAction or NAAP Labs native apps, available for Windows and

Download the Apps

MacOS. The native apps will continue to work after Flash is removed from the web.

Astronomy Simulations and Animations

Flash animations and simulations for astronomy education. Topics include seasons, moon phases, coordinate systems, light, and more. These animations require the flash player (get flash here).

- <u>Radial velocity method simulator</u>
- <u>Transit method simulator</u>

•

**R. Yohay** 

Runs with Flash while still supported, but OS X and Windows native apps are also available